J. Agr. Sci. Tech. (2017) Vol. 19: 487-497

RESEARCH NOTES

Morphological Characterization of Meghalayan *Dioscorea* spp. (yam), North East India

N. Sheikh¹*, and Y. Kumar¹

ABSTRACT

The species of *Dioscorea* (yam) are regarded as a staple food crop for millions of people in the tropical and subtropical regions of the world. It is regarded as an important food crop next to cereals and grains due to high yield storage of carbohydrates. Economically, only few species are recognized for cultivation from agricultural point of view, in spite of its large species diversity. The species of *Dioscorea* also represents great morphological variability in nature. However, very little research has been done on it. Hence, in the present study, an attempt was made to establish genetic variability and relationships among 50 accessions of *Dioscorea spp.* growing naturally in Meghalaya. Principal Component Analysis (PCA) for the first nine components indicates 91.5% observed variability. Morphological characters or traits with discriminating values were stem color, leaf type, number of leaflet in compound leaf, leaf color, leaf shape, inner petal shape, staminode absent or present, length and width of mature leaf. Agglomerative Hierarchical Cluster Analysis clearly separated the 50 accessions based on their close association.

Keywords: Agglomerative hierarchical cluster analysis, Morphological traits, Principal Component Analysis.

INTRODUCTION

The genus *Dioscorea* L., commonly known as yam, is the largest genus in the family Dioscoreaceae, including about 602 species (Coursey, 1967) distributed mainly in tropical and subtropical region of the world. Apart from its large morphological diversity, only few species are recognized for cultivation worldwide. Yams (Dioscorea spp.) are regarded as food security crops, especially in West Africa where large commercial scale production is practiced (Mwirigi et al., 2009; FAO, 2013). Species important Dioscorea are taxonomically and economically. Several species of Dioscorea are staple food for many tribal people of Northeast India,

especially in Meghalaya. Many species are also used as medicine in this area. In terms of utilization of food, *D.bulbifera* L. and *D*. pentaphylla L. are the most popular yams found to be consumed by the people of Meghalaya (Sheikh et al., 2009). Small scale cultivation of the edible species is in practice in this area. Despite the importance of yams, large scale production or commercialization of the edible species and its wild relatives are not in practice due to lack of knowledge regarding the existing level of diversity among various species or varieties within the species. Proper systematic evaluation, quantification, and characterization are necessary for efficient utilization of large genetic diversity. Hence, morphological characterization is highly recommended for

¹ Taxonomy laboratory, Department of Botany, North Eastern Hill University, Shillong-22, India.

^{*}Corresponding author; e-mail: nilofersheikh83@gmail.com;



systematic evaluation of the species. Several efforts on morphological variability studies on Dioscorea mainly D.alata L. have been made by various researchers (Sastrapadja, 1982; Velayudhan et al., 1989; Lebot et al., 1998; Hasan et al., 2008; Anokye et al., 2014). Mwirigi et al. (2009) studied the variability of Kenyan yams and concluded four main groups of the species where one group had only one cultivar that had not been documented previously. Apart from this, Mahalakshmi et al. (2007) studied the development of a West African yam (Dioscorea spp.) core collection for yam cropping and improvement. Norman et al. (2011) studied on the diversity of yam (Dioscorea spp.) genotypes from Sierra Leone. According to Anonymous (1952) about 50 species of Dioscorea are distributed in India and approximately 28 species (Sharma and Hore, 1995) are distributed in North East India. In Meghalaya, nearly 16 species have been reported (Sheikh et al., 2009) out of which only few species have been targeted for economic and medicinal purposes due to lack of taxonomic knowledge. The main objective of the present study was to conduct preliminary morphological investigation for proper identification of different yam species in Meghalaya and to determine relationships between the various yam accessions to facilitate further studies yam improvement by establishing yam germplasm conservation in Meghalaya.

MATERIALS AND METHODS

Plant Materials

A total of 10 species (*D.bulbifera* L., *D.pentaphylla* L., *D.pubera* Bl., *D. Kamoonensis* Knuth, *D. bellophylla* (Prains) Haines, *D. melanophyma* Prain and Burkill, *D.glabra* Roxb., *D. hispida* Dennstaedt, *D.hamiltonii* Hook. *f.*, *D. lepcharum* Prain *et* Burk) with 5 accession of each species

(Table 1) were collected from wild habitat of Meghalaya (Figure 1), one of the 8 states of Northeastern region of India lying between 25° 5′ N and 26° 10′ N latitude and 89° 47′ E and 92° 47′ E longitude with an area of 22,429 Km². Morphological study were conducted on fully mature male plant of the respective species which was abundantly distributed in wild habitat. All accessions were maintained as a living collection in the experimental garden at North Eastern Hill University (NEHU), Shillong.

Morphological Data Recording and Statistical Analysis

Forty-eight morphological variables (36 quantitative characters and 12 qualitative) were recorded as described (Table 2). The characters used and the methods of data recording were according to International Plant Genetic Resources Institute's (IPGRI) descriptors for yam (Dioscorea sp.) with few modification (IPGRI, 1997). morphological data were recorded either directly from the measurement, using a 1-9 scale or as a binary recording (1= Present and 0= Absent). All the data were standardized and subjected to PCA and analysis. Principal Component Analysis (PCA) and cluster analysis was performed using XLSTAT ver. 2014 statistical software.

RESULTS

Principal Component Analysis

The aim of Principal Component Analysis is determining the number of main factors for reducing the number of effective parameters to discriminate genotypes. In addition, associations between traits emphasized by this method may correspond to genetic linkage between loci controlling traits or a pleiotropic effect (Iezzoni and Pritts, 1991; Rakonjac *et al.*, 2010). Table 3 shows the correlation between the original



Table 1. Fifty accessions of 10 species of *Dioscorea* from the study area.

No.	Species	Accession a	District	Collection area		
1	D. bulbifera	DBU 1	East Khasi hills	Sohra		
		DBU2	East Khasi hills	Upper Shillong		
		DBU3	South Garo hills	Bagmara		
		DBU4	Ri-bhoi	Krydemkulai		
		DBU5	West Garo hills	Nokrek		
2	D. hispida	DHI1	West Garo hills	Nokrek		
	•	DHI2	West Garo hills	Sasatgiri		
		DHI3	Jaintia hills	Dawki		
		DHI4	Ri-bhoi	Krydemkulai		
		DHI5	Jaintia hills	Jarain		
3	D. melanophyma	DMI	East Khasi hills	Upper Shillong		
		DM2	East Khasi hills	Cherrapunji		
		DM3	East Khasi hills	Mawphlong		
		DM4	Jaintia hills	Garumpani		
		DM5	Jaintia hills	Jarain		
4	D. glabra	DG1	Jaintia hills	Pyrunsla		
	O	DG2	East Khasi hills	Barapani		
		DG3	East Khasi hills	Umsning		
		DG4	West Garo hills	Rongchugiri		
		DG5	Ri-bhoi	Krydemkulai		
5	D.pentaphylla	DPE1	East Khasi hills	Upper shillong		
	T · · · · · T · · · · · · · ·	DPE2	South Garo hills	Balphakram		
		DPE3	West Khasi hills	Nongstoin		
		DPE4	Ri-bhoi	Quinine		
		DPE5	Ri-bhoi	Umling		
6	D. hamiltonii	DH1	East Khasi hills	Barapani		
U	21 1101111111111111	DH2	Ri-bhoi	Krydemkulai		
		DH3	Jaintia hills	Jarain		
		DH4	East Khasi hills	Upper shilling		
		DH5	West garo hills	Phulbari		
7	D.pubera	DP1	Ri-bhoi	Umling		
•	D.puoera	DP2	West Khasi hills	Nongstoin		
		DP3	Ri-bhoi	Nongpoh		
		DP4	East Khasi hills	Barapani		
		DP5	East Khasi hills	Sohra		
8	D. belophylla	DB1	Ri-bhoi	Krydemkulai		
O	B. betophytta	DB2	Ri-bhoi	Krydemkulai		
		DB3	Ri-bhoi	Quinine		
		DB4	East Khasi hills	Barapani		
		DB5	East Khasi hills	Umsning		
Q	D.kamoonensis	DK1	Jaintia hills	Dawki		
9	D.Kamoonensis	DK2	Jaintia hills	Pyrunsla		
		DK2 DK3	Jaintia hills	Jarain		
		DK3 DK4	East Khasi hills	Cherrapunji		
		DK4 DK5	East Khasi hills	Upper shillong		
10	D lanchamm		West Khasi hills			
10	D. lepcharum	DL1		Nongstoin Nokrak		
		DL2	West Garo hills	Nokrek Dhydbari		
		DL3	West Garo hills	Phulbari		
		DL4	Ri-bhoi	Krydemkulai		
		DL5	Ri-bhoi	Quinine		

^a DBU-D. bulbifera; DHI- D.hispida; DM-D.melanophyma; DG-D.glabra; DPE-D.pentaphylla; DH-D.hamiltonii; DP- D.pubera; DB- D.belophylla; DK-D.kamoonensis; DL- D.lepcharum.



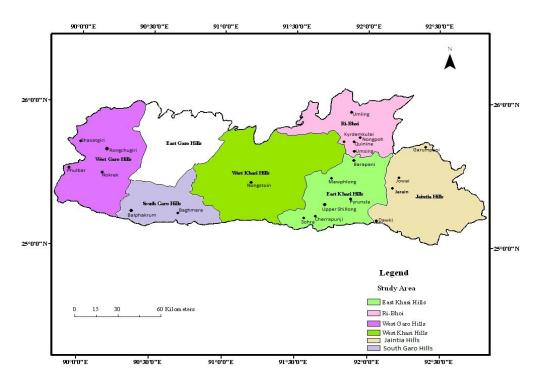


Figure 1. Location map of the study area.

Table 2. Thirty-six qualitative and twelve quantitative traits studied in *Dioscorea* species (IPGRI, 1997).

Code	Traits acronym	Characters/Descriptors	Score code-descriptor code
		Qualitative characters	
		stem	
1	STD	Twinning direction	1-Clockwise (Left); 2-anticlockwise (Right)
2	STR/A	Stem ridged/angled	1-Ridged; 2-angled
3	STH	Stem height	1-< 2m; 2-< 2-10 cm; 3->10 cm
4	STC	Stem color	1-Green; 2-purplish green; 3-brownish green
			4-Dark brown; 5-purple; 99-others
5	STA/U	Stem armed/unarmed	1-Armed; 2-unarmed
6	STG/P	Stem glabrous/pubescent	1-Glabrous; 2-pubescent
		Leaves	
7	POL	Position of leaves	1-Alternate; 2-opposite; 3-alternate at base/opposite
			above; 99-others
8	LT	Leaf type	1-Simple; 2-compound
9	NoL	Number of leaflets in compound leaf	0-Absent; 1-mainly 3; 2-mainly5; 3-more than5
10	LC	Leaf color	1-Yellowish; 2-pale green; 3-dark green; 4-purplish
			green; 99-others
11	LD	Leaf lobation	1-Shallowly lobed; 2-deeply lobed.
12	LS	Leaf shape	1-Ovate; 2-cordate; 3-ellliptic oblong; 4-oblanceolate; 5-
		•	cordate long; 6-narrowly elliptic
			7-Lanceolate; 99-others
13	DL	Distance between lobes	1-No measurable distance; 5-intermediate; 9-very distant
			1-Obtuse; 2-acute; 3-emarginate; 99-others
14	LAS	Leaf apex shape	

^{*}cm= centimeter; mm= millimeter.

Table2 continued...



Continued of Table2

Code	Traits acronym	Characters/Descriptors	Score code-descriptor code			
15	LG/P	Leaf glabrous/pubescent	1-Glabrous; 2-pubescent			
16	PC	Petiole color	1-Brownish green; 2-purplish green; 3-Dark brown; 7-green; 99-others			
17	PL/LF	Petiole length in correlation to leaf	-			
		length	3-Short; 5-median; 7-long			
18	PG/P	Petiole glabrous/pubescent Flowering	1-Glabrous;2-pubescent			
19	INFS	Inflorescence smell	0-Absent;1-present			
20	NoINF/INT	Number of inflorescence per internode	1-One or two; 2-many			
21	INFG/P	Inflorescence glabrous/pubescent Floral bract shape	1-Glabrous;2-pubescent			
22	FLBS	1				
23	OTS	Outer tepal shape	1-Ovate acuminate; 2-orbicular; 3-ovate; 99-others			
24	ITS	Inner tepal shape	1-Ovate; 2-obovate; 3-lanceolate; 4-suborbicular;99-others			
25	TG/P	Tepal glabrous/pubescent	1-Linear oblong; 2-oblong obovate; 3-ovate; 99-			
26	IT> OT/OT> IT	Inner tepal> outer tepal/outer tepal> inner tepal	others			
27	STA	No of stamen	1-Glabrous; 2-pubescent			
28	STAMA/P	No of staminode	1-Inner tepal> outer tepal; 2-Outer tepal> inner			
		Aerial tubers	tepal			
29	BA/P	Absence/Presence of aerial tubers	•			
		Aerial tuber shape	1-3 stamens; 2-6 stamens			
30	BS	Bulbil Surface texture	0-Absent; 1-3 staminode present			
31	BST	Bulbil abundant/less				
32	B ab/P	Underground tuber	0-Absent; 1-present			
33	TUS	Tuber shape	1-Round; 2-oval; 3-irregular; 4-ellongated 1-Mmooth; 2-wrinkled; 3-rough			
34	RTTU	Number of roots on the tuber surface	1-Abundant; 2-less			
35	TUSC	Skin color of tuber	1-Round; 2-oval; 3-oval-oblong; 4-cylindrical; 5-flattened; 6-irregular; 99-other			
36	TUFC	Tuber flesh color	3-Few; 7-many			
		Quantitative characters	1-Off-white; 2-black; 3-brown; 4-dark brown; 99-others			
37	LML	Length of a mature leaf	1-White; 2-off-white; 3-yellow; 4-orange; 5-light purple; 6-purple; 99-others			
38	WML	Width of mature leaf	pulpie, o pulpie, >> outers			
39	PL	Petiole length				
40	SL	Spike length				
41	FLBL	Floral bract length	1-(10-15) cm; 2-(16-20) cm; 3-(21-25) cm;4-(26-			
42	FLBW	Floral bract width	30) cm;5->30 cm			
43	OTL	Outer tepal length	1-(1-10) cm; 2-(11-20) cm; 3-(21-30) cm;4>30 cm			
44	OTW	Outer tepal width	1-(1-6) cm; 2-(7-12) cm; 3-(13-19) cm; 4>20 cm			
45	ITL	Inner tepal length	1-(1-5) cm; 2-(6-10) cm; 3-(11-15) cm; 4->16 cm			
46	ITW	Inner tepal width	1-(0.5-1.5) mm; 2-(1.6-2.5) mm; 3->2.6 mm			
47	AL	Anther length	1-(0.1-0.5) mm; 2-(0.6-0.9) mm; 3->0.9 mm			
48	FL	Filament length	1-(0.5-1) mm; 2-(1.5-2) mm; 3->2 mm			
			1-(0.5-1) mm; 2-(1.5-2) mm; 3->2 mm 1-(0.5-1) mm; 2-(1-1.5) mm; 3->1.5 mm			
			1-(0.5-1) mm;2-(1-1.5) mm; 3->1.5 mm 1-(0.1-0.5) mm; 2-(0.6-1)mm; 3->1 mm			
			1-(0.1-0.5) mm; 2-(0.6-1) mm; 3->1 mm			
			1-(0.1-0.5) mm; 2->0.5 mm			



Table 3. Eigen values and cumulative variance for nine major factors obtained from PCA and significant parameters within each component for *Dioscorea* species.^a

SR/A	Traits	PC1	PC2	PC3	PC4	PC5	PC6	PC7	PC8	PC9
STH 0.137 0.488 0.168 -0.341 -0.239 -0.085 0.299 -0.364 -0.383 STC 0.701 -0.078 -0.109 -0.064 0.369 0.516 -0.058 0.133 0.030 STA/U -0.466 -0.118 0.0302 0.176 0.639 0.107 0.440 -0.124 0.016 STG/P 0.218 0.0782 -0.348 -0.098 0.0251 -0.115 0.106 0.016 0.016 FOLL 0.742 0.254 -0.023 0.063 0.224 -0.026 -0.040 0.000 -0.035 -0.001 0.093 -0.035 -0.001 0.093 -0.035 -0.001 LC 0.517 -0.102 -0.003 0.024 -0.026 -0.004 -0.026 -0.000 -0.036 -0.242 -0.020 -0.035 -0.001 LB -0.813 -0.310 -0.023 -0.0103 -0.018 -0.330 -0.018 -0.340 -0.021 -0.075<	STD	-0.812	0.290	-0.355	0.150	-0.172				0.041
STC 0.701 -0.078 -0.109 -0.064 0.396 0.516 -0.058 0.133 0.030 STA/U -0.466 -0.118 0.302 0.176 0.639 0.107 0.440 -0.124 0.016 STG/P 0.218 0.798 -0.348 -0.098 0.251 -0.115 0.106 0.105 0.035 POL -0.742 0.252 -0.445 0.085 0.012 -0.044 0.207 0.168 0.001 NoL 0.692 -0.524 -0.223 -0.063 0.024 -0.026 -0.096 -0.329 0.129 LC 0.517 -0.102 -0.003 0.038 -0.018 -0.201 0.201 0.201 0.205 -0.035 LB -0.813 0.240 -0.361 -0.107 0.033 -0.182 -0.162 0.078 0.004 0.099 -0.037 -0.006 LS 0.931 -0.314 -0.125 -0.180 0.225 0.024 0.242 </td <td>SR/A</td> <td>-0.368</td> <td>-0.098</td> <td>0.304</td> <td>-0.405</td> <td>0.109</td> <td>0.476</td> <td>0.009</td> <td>0.323</td> <td>0.277</td>	SR/A	-0.368	-0.098	0.304	-0.405	0.109	0.476	0.009	0.323	0.277
STA/U	STH	0.137	0.488	0.168	-0.341	-0.239	-0.085	0.299	-0.364	-0.383
STG/P 0.218 0.798 -0.348 -0.098 0.251 -0.115 0.106 0.105 0.035	STC	0.701	-0.078	-0.109	-0.064	0.396	0.516		0.133	0.030
STG/P 0.218 0.798 -0.348 -0.098 0.251 -0.115 0.106 0.105 0.035	STA/U	-0.466	-0.118	0.302	0.176	0.639	0.107	0.440	-0.124	0.016
LT	STG/P	0.218	0.798	-0.348	-0.098		-0.115		0.105	0.035
LT										0.104
NoL 0.692 -0.524 -0.223 -0.063 0.224 -0.026 -0.096 -0.329 0.129 LC 0.517 -0.102 -0.003 0.038 -0.018 -0.340 -0.201 0.205 -0.086 LS 0.931 -0.314 -0.120 -0.017 0.057 0.004 0.099 -0.037 -0.006 DL -0.782 0.270 -0.033 0.104 -0.215 0.195 0.074 -0.237 -0.003 LAS 0.148 -0.026 -0.693 0.104 -0.215 0.195 0.074 -0.282 -0.245 LAGP -0.257 0.508 -0.408 0.265 0.533 -0.112 -0.046 0.118 -0.037 PCP -0.257 0.508 -0.408 0.265 0.533 -0.112 -0.046 0.118 -0.027 PLLF 0.269 0.605 0.193 -0.071 0.063 0.534 -0.159 -0.189 0.245 -0.257		0.932	-0.316		-0.013	0.051	-0.010	0.093		-0.001
LC 0.517 -0.102 -0.003 0.038 -0.018 -0.340 -0.201 0.205 -0.086 LB -0.813 0.240 0.361 -0.107 0.033 -0.182 -0.162 0.0778 -0.006 LS 0.931 -0.314 -0.120 -0.017 0.057 0.004 0.099 -0.037 -0.006 DL -0.782 0.270 -0.033 0.104 -0.215 0.004 0.099 -0.037 -0.003 LG/P -0.257 0.508 -0.408 0.265 0.533 -0.112 -0.046 0.118 -0.037 PC 0.055 -0.317 -0.426 -0.216 -0.063 0.594 -0.189 0.245 -0.215 PL/LF 0.269 0.605 0.193 -0.077 0.340 -0.159 -0.189 0.245 -0.215 PL/LF 0.269 0.605 0.193 -0.077 0.340 -0.159 -0.058 0.232 0.361 -0.273										0.129
LB -0.813 0.240 0.361 -0.107 0.033 -0.182 -0.162 0.078 -0.006 LS 0.931 -0.314 -0.120 -0.017 0.057 0.004 0.099 -0.037 -0.006 DL -0.782 0.270 -0.033 0.104 -0.215 0.195 0.074 -0.282 -0.245 LAS 0.148 -0.026 -0.693 0.185 -0.180 0.297 0.307 -0.003 0.213 LG/P -0.257 0.508 -0.408 0.265 0.533 -0.112 -0.046 0.118 -0.037 PC 0.055 -0.317 -0.426 -0.216 -0.063 -0.159 -0.154 -0.018 0.245 -0.275 PC/P 0.067 0.269 0.605 0.193 -0.077 0.340 -0.159 -0.154 0.002 -0.038 PG/P 0.067 0.242 -0.105 0.666 0.442 -0.024 0.232 0.058 0.03				-0.003						
LS										
DL										
LAS 0.148 -0.026 -0.693 0.185 -0.180 0.297 0.307 -0.003 0.213 LG/P -0.257 0.508 -0.408 0.265 0.533 -0.112 -0.046 0.118 -0.037 PC 0.055 -0.037 -0.426 -0.216 -0.063 0.594 -0.189 0.245 -0.275 PL/LF 0.269 0.605 0.193 -0.077 0.340 -0.159 -0.154 0.002 -0.058 PG/P 0.067 0.242 -0.105 0.666 0.442 -0.024 0.232 0.361 -0.104 INFS 0.094 0.318 0.570 -0.666 0.442 -0.058 0.197 0.130 NoInF/INT -0.160 0.146 0.357 -0.646 -0.004 0.262 -0.058 0.197 0.130 INFG/P 0.359 0.365 -0.240 -0.064 0.214 0.036 -0.026 -0.003 -0.011 FLBS 0										
LG/P										
PC 0.055 -0.317 -0.426 -0.216 -0.063 0.594 -0.189 0.245 -0.275 PL/LF 0.269 0.605 0.193 -0.077 0.340 -0.159 -0.154 0.002 -0.058 PG/P 0.067 0.242 -0.105 0.666 0.442 -0.024 -0.038 0.570 -0.646 -0.004 0.262 -0.058 0.197 0.130 NoINF/INT -0.160 0.146 0.367 0.002 -0.389 0.352 -0.335 0.034 -0.422 INFG/P 0.359 0.865 -0.240 -0.064 0.214 0.036 -0.026 -0.003 -0.011 FLBS 0.302 -0.120 -0.461 0.206 -0.599 -0.338 0.342 0.010 -0.187 TIS 0.147 0.093 -0.019 0.249 -0.479 0.003 -0.328 -0.042 0.423 ITS 0.674 0.075 -0.315 -0.486 -0.213										
PL/LF 0.269 0.605 0.193 -0.077 0.340 -0.159 -0.154 0.002 -0.058 PG/P 0.067 0.242 -0.105 0.666 0.442 -0.024 0.232 0.361 -0.104 INFS 0.094 0.318 0.570 -0.646 -0.004 0.262 -0.058 0.197 0.130 NoINF/INT -0.160 0.146 0.367 0.002 -0.389 0.352 -0.335 0.034 -0.422 INFG/P 0.359 0.865 -0.240 -0.064 0.214 0.036 -0.026 -0.003 -0.011 FLBS 0.302 -0.120 -0.461 0.206 -0.590 -0.338 0.342 0.010 -0.187 OTTS -0.147 0.093 -0.019 0.249 -0.439 -0.037 -0.118 -0.160 -0.233 TITS 0.674 0.075 -0.315 -0.486 -0.213 -0.067 -0.187 -0.224 -0.013 0.058										
PG/P 0.067 0.242 -0.105 0.666 0.442 -0.024 0.232 0.361 -0.104 INFS 0.094 0.318 0.570 -0.646 -0.004 0.262 -0.058 0.197 0.130 NoINF/INT -0.160 0.146 0.367 0.002 -0.389 0.352 -0.335 0.034 -0.422 INFG/P 0.359 0.865 -0.240 -0.064 0.214 0.036 -0.026 -0.003 -0.011 FLBS 0.302 -0.120 -0.461 0.206 -0.590 -0.338 0.342 0.010 -0.183 OTS -0.147 0.093 -0.019 0.249 -0.479 0.003 -0.328 -0.042 0.423 ITS 0.674 0.075 -0.315 -0.486 -0.213 -0.067 -0.187 0.160 -0.253 TG/P -0.359 -0.113 0.691 0.276 -0.405 0.301 0.058 0.037 -0.107 <td< td=""><td></td><td></td><td></td><td></td><td></td><td></td><td></td><td></td><td></td><td></td></td<>										
INFS 0.094 0.318 0.570 -0.646 -0.004 0.262 -0.058 0.197 0.130 NoINF/INT -0.160 0.146 0.367 0.002 -0.389 0.352 -0.335 0.034 -0.422 INFG/P 0.359 0.865 -0.240 -0.064 0.214 0.036 -0.026 -0.003 -0.011 FLBS 0.302 -0.120 -0.461 0.206 -0.590 -0.338 0.342 0.010 -0.183 OTS -0.147 0.093 -0.019 0.249 -0.479 0.003 -0.328 -0.042 0.423 ITS 0.674 0.075 -0.315 -0.486 -0.213 -0.067 -0.187 0.160 -0.253 TG/P -0.359 -0.113 0.691 0.276 -0.405 0.301 0.058 0.037 -0.107 IT> OT/OT< IT 0.607 0.549 -0.024 -0.445 -0.259 -0.033 0.205 0.013 0.093 STA -0.599 0.697 0.112 -0.278 -0.224 -0.011 0.035 0.046 0.062 STAMA/P 0.599 -0.697 -0.112 0.278 0.224 -0.011 0.035 0.046 0.062 BA/P -0.198 -0.806 0.242 -0.197 0.259 0.013 0.294 0.019 -0.195 BS -0.497 -0.478 -0.040 -0.367 0.185 0.195 0.369 0.366 0.123 BST -0.351 -0.582 0.154 -0.503 0.229 -0.047 -0.059 0.406 -0.132 BAB/L -0.415 -0.618 0.043 -0.567 0.226 -0.039 0.021 -0.198 -0.123 TUS -0.311 -0.220 -0.460 0.077 -0.442 -0.414 -0.189 0.336 0.179 RTTU 0.303 -0.384 0.657 0.266 0.381 -0.196 0.068 -0.159 0.176 TUFC -0.128 0.604 -0.296 0.360 0.544 0.081 -0.240 -0.016 -0.107 TUFC -0.144 0.597 -0.278 0.384 0.545 0.071 -0.234 -0.032 -0.101 LML 0.590 0.606 0.302 -0.293 -0.049 -0.166 0.144 0.128 0.055 WMIL 0.514 0.534 0.278 0.360 0.544 0.081 -0.240 -0.016 -0.107 PL 0.100 0.574 0.243 -0.470 0.172 -0.030 0.458 -0.020 0.118 SL -0.167 0.032 0.774 -0.231 0.200 -0.387 -0.285 0.039 -0.004 FLBL 0.637 0.050 0.269 0.376 -0.095 0.068 0.099 0.253 -0.179 OTW 0.095 0.103 0.182 0.743 0.523 0.016 0.060 0.159 0.0										
NoINF/INT										
INFG/P 0.359 0.865 -0.240 -0.064 0.214 0.036 -0.026 -0.003 -0.011 FLBS 0.302 -0.120 -0.461 0.206 -0.590 -0.338 0.342 0.010 -0.183 OTS -0.147 0.093 -0.019 0.249 -0.479 0.003 -0.328 -0.042 0.423 ITS 0.674 0.075 -0.315 -0.486 -0.213 -0.067 -0.187 0.160 -0.253 TG/P -0.359 -0.113 0.691 0.276 -0.405 0.301 0.058 0.037 -0.107 IT> OT/OT< IT 0.607 0.549 -0.024 -0.445 -0.259 -0.033 0.205 0.013 0.093 STA -0.599 0.697 0.112 -0.278 -0.224 -0.011 -0.035 0.046 0.062 STAMA/P 0.599 -0.697 -0.112 0.278 0.224 -0.011 -0.035 -0.046 0.062 BA/P -0.198 -0.806 0.242 -0.197 0.259 0.013 0.294 0.019 -0.195 BS -0.497 -0.478 -0.040 -0.367 0.185 0.195 0.369 0.366 0.123 BST -0.351 -0.582 0.154 -0.503 0.229 -0.047 -0.059 0.406 -0.132 BAB/L -0.415 -0.618 0.043 -0.567 0.226 -0.039 0.021 -0.198 0.132 TUS -0.311 -0.220 -0.460 0.077 -0.442 -0.144 -0.189 0.336 0.179 RTTU 0.303 -0.384 0.657 0.266 0.381 -0.196 0.068 -0.159 0.176 TUFC -0.144 0.597 -0.278 0.384 0.544 0.081 -0.240 -0.016 -0.107 TUFC -0.144 0.597 -0.278 0.384 0.545 0.071 -0.234 -0.032 -0.101 SL -0.167 0.032 0.774 -0.231 0.200 -0.387 -0.285 0.039 -0.004 FLBW 0.637 0.050 0.269 0.376 -0.095 0.066 0.484 0.336 -0.047 OTW 0.095 -0.103 0.182 0.743 -0.523 0.016 0.060 0.159 0.091 ITL 0.133 -0.207 0.787 0.413 0.024 -0.249 -0.014 0.098 0.055 ITW 0.235 0.260 0.480 0.562 -0.102 -0.359 0.584 -0.035 -0.118 OTL -0.286 0.087 0.552 0.461 0.065 -0.468 0.009 0.253 -0.119 ITL 0.133 -0.207 0.787 0.413 0.024 -0.249 -0.014 0.098 0.055 ITW 0.235 0.260 0.480 0.562 -0.102 -0.359 0.584 -0.035 -0.018										
FLBS 0.302 -0.120 -0.461 0.206 -0.590 -0.338 0.342 0.010 -0.183 OTS -0.147 0.093 -0.019 0.249 -0.479 0.003 -0.328 -0.042 0.423 ITS 0.674 0.075 -0.315 -0.486 -0.213 -0.067 -0.187 0.160 -0.253 TG/P -0.359 -0.113 0.691 0.276 -0.405 0.301 0.058 0.037 -0.107 IT> OT/OT< IT										
OTS -0.147 0.093 -0.019 0.249 -0.479 0.003 -0.328 -0.042 0.423 ITS 0.674 0.075 -0.315 -0.486 -0.213 -0.067 -0.187 0.160 -0.253 TG/P -0.359 -0.113 0.691 0.276 -0.405 0.301 0.058 0.037 -0.107 IT> OT/OT< IT										
TTS										
TG/P -0.359 -0.113 0.691 0.276 -0.405 0.301 0.058 0.037 -0.107 IT> OT/OT <it< td=""> 0.607 0.549 -0.024 -0.445 -0.259 -0.033 0.205 0.013 0.093 STA -0.599 0.697 0.112 -0.278 -0.224 -0.011 0.035 0.046 -0.062 STAMA/P 0.599 -0.697 -0.112 0.278 0.224 0.011 -0.035 -0.046 -0.062 BA/P -0.198 -0.806 0.242 -0.197 0.259 0.013 0.294 0.019 -0.198 BS -0.497 -0.478 -0.040 -0.367 0.185 0.195 0.369 0.366 0.123 BST -0.351 -0.582 0.154 -0.503 0.229 -0.047 -0.059 0.406 -0.132 BAB/L -0.415 -0.618 0.043 -0.567 0.226 -0.039 0.021 -0.198 -0.123</it<>										
IT> OT/OT< IT 0.607 0.549 -0.024 -0.445 -0.259 -0.033 0.205 0.013 0.093 STA -0.599 0.697 0.112 -0.278 -0.224 -0.011 0.035 0.046 0.062 STAMA/P 0.599 -0.697 -0.112 0.278 0.224 0.011 -0.035 -0.046 -0.062 BA/P -0.198 -0.806 0.242 -0.197 0.259 0.013 0.294 0.019 -0.195 BS -0.497 -0.478 -0.040 -0.367 0.185 0.195 0.369 0.366 0.123 BST -0.351 -0.582 0.154 -0.503 0.229 -0.047 -0.059 0.406 -0.132 BAB/L -0.415 -0.618 0.043 -0.567 0.226 -0.039 0.021 -0.198 -0.123 TUS -0.311 -0.220 -0.460 0.077 -0.442 -0.414 -0.189 0.336 0.179 RTTU 0.303 -0.384 0.657 0.266 0.381 -0.196 0.068 -0.159 0.176 TUSC -0.128 0.604 -0.296 0.360 0.544 0.081 -0.240 -0.016 -0.107 TUFC -0.144 0.597 -0.278 0.384 0.545 0.071 -0.234 -0.032 -0.101 LML 0.590 0.606 0.302 -0.293 -0.049 -0.166 0.144 0.128 0.055 WML 0.514 0.534 0.278 -0.520 -0.169 -0.174 0.078 0.038 0.067 PL 0.100 0.574 0.243 -0.470 0.172 -0.030 0.458 -0.020 0.118 SL -0.167 0.032 0.774 -0.231 0.200 -0.387 -0.285 0.039 -0.004 FLBU 0.637 0.050 0.269 0.376 -0.095 0.063 0.484 0.336 -0.047 FLBW 0.639 0.344 0.322 0.164 -0.195 0.234 -0.013 0.400 -0.128 OTU 0.095 -0.103 0.182 0.743 -0.523 0.016 0.060 0.159 0.091 TIL 0.133 -0.207 0.787 0.413 0.024 -0.249 -0.014 0.098 0.058 ITW 0.235 0.260 0.480 0.562 -0.102 0.396 0.256 0.009 -0.096 0.054 -0.547 -0.090 -0.295 -0.165 -0.102 -0.359 0.584 -0.035 -0.118 -0.054 -0.054 -0.055 -0.102 -0.359 0.584 -0.035 -0.118 -0.054 -0.055 -0.102 -0.359 0.584 -0.035 -0.118 -0.054 -0.055 -0.102 -0.359 0.584 -0.035 -0.118 -0.054 -0.055 -0.105 -0.105 -0.105 -0.105 -0.105 -0.105 -0.055 -0.105 -0.055 -0.05										
STA -0.599 0.697 0.112 -0.278 -0.224 -0.011 0.035 0.046 0.062 STAMA/P 0.599 -0.697 -0.112 0.278 0.224 0.011 -0.035 -0.046 -0.062 BA/P -0.198 -0.806 0.242 -0.197 0.259 0.013 0.294 0.019 -0.195 BS -0.497 -0.478 -0.040 -0.367 0.185 0.195 0.369 0.366 0.123 BST -0.351 -0.582 0.154 -0.503 0.229 -0.047 -0.059 0.406 -0.132 BAB/L -0.415 -0.618 0.043 -0.567 0.226 -0.039 0.021 -0.198 -0.123 TUS -0.311 -0.220 -0.460 0.077 -0.442 -0.414 -0.189 0.336 0.179 TUSC -0.128 0.604 -0.296 0.360 0.544 0.081 -0.240 -0.016 -0.107										
STAMA/P 0.599 -0.697 -0.112 0.278 0.224 0.011 -0.035 -0.046 -0.062 BA/P -0.198 -0.806 0.242 -0.197 0.259 0.013 0.294 0.019 -0.195 BS -0.497 -0.478 -0.040 -0.367 0.185 0.195 0.369 0.366 0.123 BST -0.351 -0.582 0.154 -0.503 0.229 -0.047 -0.059 0.406 -0.132 BAB/L -0.415 -0.618 0.043 -0.567 0.226 -0.039 0.021 -0.198 -0.123 TUS -0.311 -0.220 -0.460 0.077 -0.442 -0.414 -0.189 0.336 0.179 RTTU 0.303 -0.384 0.657 0.266 0.381 -0.196 0.068 -0.159 0.176 TUSC -0.128 0.604 -0.296 0.360 0.544 0.081 -0.240 -0.016 -0.107										
BA/P -0.198 -0.806 0.242 -0.197 0.259 0.013 0.294 0.019 -0.195 BS -0.497 -0.478 -0.040 -0.367 0.185 0.195 0.369 0.366 0.123 BST -0.351 -0.582 0.154 -0.503 0.229 -0.047 -0.059 0.406 -0.132 BAB/L -0.415 -0.618 0.043 -0.567 0.226 -0.039 0.021 -0.198 -0.123 TUS -0.311 -0.220 -0.460 0.077 -0.442 -0.414 -0.189 0.336 0.179 RTTU 0.303 -0.384 0.657 0.266 0.381 -0.196 0.068 -0.159 0.176 TUSC -0.128 0.604 -0.296 0.360 0.544 0.081 -0.240 -0.016 -0.107 TUFC -0.144 0.597 -0.278 0.384 0.545 0.071 -0.234 -0.032 -0.101 LML										
BS -0.497 -0.478 -0.040 -0.367 0.185 0.195 0.369 0.366 0.123 BST -0.351 -0.582 0.154 -0.503 0.229 -0.047 -0.059 0.406 -0.132 BAB/L -0.415 -0.618 0.043 -0.567 0.226 -0.039 0.021 -0.198 -0.123 TUS -0.311 -0.220 -0.460 0.077 -0.442 -0.414 -0.189 0.336 0.179 RTTU 0.303 -0.384 0.657 0.266 0.381 -0.196 0.068 -0.159 0.176 TUSC -0.128 0.604 -0.296 0.360 0.544 0.081 -0.240 -0.016 -0.107 TUFC -0.144 0.597 -0.278 0.384 0.545 0.071 -0.234 -0.032 -0.101 LML 0.590 0.606 0.302 -0.293 -0.049 -0.166 0.144 0.128 0.055 WML </td <td></td>										
BST -0.351 -0.582 0.154 -0.503 0.229 -0.047 -0.059 0.406 -0.132 BAB/L -0.415 -0.618 0.043 -0.567 0.226 -0.039 0.021 -0.198 -0.123 TUS -0.311 -0.220 -0.460 0.077 -0.442 -0.414 -0.189 0.336 0.179 RTTU 0.303 -0.384 0.657 0.266 0.381 -0.196 0.068 -0.159 0.176 TUSC -0.128 0.604 -0.296 0.360 0.544 0.081 -0.240 -0.016 -0.107 TUFC -0.144 0.597 -0.278 0.384 0.545 0.071 -0.234 -0.032 -0.101 LML 0.590 0.606 0.302 -0.293 -0.049 -0.166 0.144 0.128 0.055 WML 0.514 0.534 0.278 -0.520 -0.169 -0.174 0.078 0.038 0.067 PL <td></td>										
BAB/L -0.415 -0.618 0.043 -0.567 0.226 -0.039 0.021 -0.198 -0.123 TUS -0.311 -0.220 -0.460 0.077 -0.442 -0.414 -0.189 0.336 0.179 RTTU 0.303 -0.384 0.657 0.266 0.381 -0.196 0.068 -0.159 0.176 TUSC -0.128 0.604 -0.296 0.360 0.544 0.081 -0.240 -0.016 -0.107 TUFC -0.144 0.597 -0.278 0.384 0.545 0.071 -0.234 -0.032 -0.101 LML 0.590 0.606 0.302 -0.293 -0.049 -0.166 0.144 0.128 0.055 WML 0.514 0.534 0.278 -0.520 -0.169 -0.174 0.078 0.038 0.067 PL 0.100 0.574 0.243 -0.470 0.172 -0.030 0.458 -0.020 0.118 SL										
TUS -0.311 -0.220 -0.460 0.077 -0.442 -0.414 -0.189 0.336 0.179 RTTU 0.303 -0.384 0.657 0.266 0.381 -0.196 0.068 -0.159 0.176 TUSC -0.128 0.604 -0.296 0.360 0.544 0.081 -0.240 -0.016 -0.107 TUFC -0.144 0.597 -0.278 0.384 0.545 0.071 -0.234 -0.032 -0.101 LML 0.590 0.606 0.302 -0.293 -0.049 -0.166 0.144 0.128 0.055 WML 0.514 0.534 0.278 -0.520 -0.169 -0.174 0.078 0.038 0.067 PL 0.100 0.574 0.243 -0.470 0.172 -0.030 0.458 -0.020 0.118 SL -0.167 0.032 0.774 -0.231 0.200 -0.387 -0.285 0.039 -0.047 FLBU										
RTTU 0.303 -0.384 0.657 0.266 0.381 -0.196 0.068 -0.159 0.176 TUSC -0.128 0.604 -0.296 0.360 0.544 0.081 -0.240 -0.016 -0.107 TUFC -0.144 0.597 -0.278 0.384 0.545 0.071 -0.234 -0.032 -0.101 LML 0.590 0.606 0.302 -0.293 -0.049 -0.166 0.144 0.128 0.055 WML 0.514 0.534 0.278 -0.520 -0.169 -0.174 0.078 0.038 0.067 PL 0.100 0.574 0.243 -0.470 0.172 -0.030 0.458 -0.020 0.118 SL -0.167 0.032 0.774 -0.231 0.200 -0.387 -0.285 0.039 -0.004 FLBU 0.637 0.050 0.269 0.376 -0.095 0.063 0.484 0.336 -0.047 FLBW										
TUSC -0.128 0.604 -0.296 0.360 0.544 0.081 -0.240 -0.016 -0.107 TUFC -0.144 0.597 -0.278 0.384 0.545 0.071 -0.234 -0.032 -0.101 LML 0.590 0.606 0.302 -0.293 -0.049 -0.166 0.144 0.128 0.055 WML 0.514 0.534 0.278 -0.520 -0.169 -0.174 0.078 0.038 0.067 PL 0.100 0.574 0.243 -0.470 0.172 -0.030 0.458 -0.020 0.118 SL -0.167 0.032 0.774 -0.231 0.200 -0.387 -0.285 0.039 -0.004 FLBL 0.637 0.050 0.269 0.376 -0.095 0.063 0.484 0.336 -0.047 FLBW 0.639 0.344 0.322 0.164 -0.195 0.234 -0.013 0.400 -0.128 OTL								0.068		
TUFC -0.144 0.597 -0.278 0.384 0.545 0.071 -0.234 -0.032 -0.101 LML 0.590 0.606 0.302 -0.293 -0.049 -0.166 0.144 0.128 0.055 WML 0.514 0.534 0.278 -0.520 -0.169 -0.174 0.078 0.038 0.067 PL 0.100 0.574 0.243 -0.470 0.172 -0.030 0.458 -0.020 0.118 SL -0.167 0.032 0.774 -0.231 0.200 -0.387 -0.285 0.039 -0.004 FLBL 0.637 0.050 0.269 0.376 -0.095 0.063 0.484 0.336 -0.047 FLBW 0.639 0.344 0.322 0.164 -0.195 0.234 -0.013 0.400 -0.128 OTL -0.286 0.087 0.552 0.461 0.065 -0.468 0.009 0.253 -0.179 OTW <t< td=""><td></td><td></td><td></td><td></td><td></td><td></td><td></td><td></td><td></td><td></td></t<>										
LML 0.590 0.606 0.302 -0.293 -0.049 -0.166 0.144 0.128 0.055 WML 0.514 0.534 0.278 -0.520 -0.169 -0.174 0.078 0.038 0.067 PL 0.100 0.574 0.243 -0.470 0.172 -0.030 0.458 -0.020 0.118 SL -0.167 0.032 0.774 -0.231 0.200 -0.387 -0.285 0.039 -0.004 FLBL 0.637 0.050 0.269 0.376 -0.095 0.063 0.484 0.336 -0.047 FLBW 0.639 0.344 0.322 0.164 -0.195 0.234 -0.013 0.400 -0.128 OTL -0.286 0.087 0.552 0.461 0.065 -0.468 0.009 0.253 -0.179 OTW 0.095 -0.103 0.182 0.743 -0.523 0.016 0.060 0.159 0.091 ITW 0.										
WML 0.514 0.534 0.278 -0.520 -0.169 -0.174 0.078 0.038 0.067 PL 0.100 0.574 0.243 -0.470 0.172 -0.030 0.458 -0.020 0.118 SL -0.167 0.032 0.774 -0.231 0.200 -0.387 -0.285 0.039 -0.004 FLBL 0.637 0.050 0.269 0.376 -0.095 0.063 0.484 0.336 -0.047 FLBW 0.639 0.344 0.322 0.164 -0.195 0.234 -0.013 0.400 -0.128 OTL -0.286 0.087 0.552 0.461 0.065 -0.468 0.009 0.253 -0.179 OTW 0.095 -0.103 0.182 0.743 -0.523 0.016 0.060 0.159 0.091 ITW 0.235 0.260 0.480 0.562 -0.102 0.396 0.256 0.009 -0.095 AL -0.5										
PL 0.100 0.574 0.243 -0.470 0.172 -0.030 0.458 -0.020 0.118 SL -0.167 0.032 0.774 -0.231 0.200 -0.387 -0.285 0.039 -0.004 FLBL 0.637 0.050 0.269 0.376 -0.095 0.063 0.484 0.336 -0.047 FLBW 0.639 0.344 0.322 0.164 -0.195 0.234 -0.013 0.400 -0.128 OTL -0.286 0.087 0.552 0.461 0.065 -0.468 0.009 0.253 -0.179 OTW 0.095 -0.103 0.182 0.743 -0.523 0.016 0.060 0.159 0.091 ITL 0.133 -0.207 0.787 0.413 0.024 -0.249 -0.014 0.098 0.058 ITW 0.235 0.260 0.480 0.562 -0.102 0.356 0.256 0.009 -0.095 AL -0.5							-0.174			
SL -0.167 0.032 0.774 -0.231 0.200 -0.387 -0.285 0.039 -0.004 FLBL 0.637 0.050 0.269 0.376 -0.095 0.063 0.484 0.336 -0.047 FLBW 0.639 0.344 0.322 0.164 -0.195 0.234 -0.013 0.400 -0.128 OTL -0.286 0.087 0.552 0.461 0.065 -0.468 0.009 0.253 -0.179 OTW 0.095 -0.103 0.182 0.743 -0.523 0.016 0.060 0.159 0.091 ITL 0.133 -0.207 0.787 0.413 0.024 -0.249 -0.014 0.098 0.058 ITW 0.235 0.260 0.480 0.562 -0.102 0.396 0.256 0.009 -0.096 AL -0.547 -0.090 -0.295 -0.165 -0.102 -0.359 0.584 -0.035 -0.118										
FLBL 0.637 0.050 0.269 0.376 -0.095 0.063 0.484 0.336 -0.047 FLBW 0.639 0.344 0.322 0.164 -0.195 0.234 -0.013 0.400 -0.128 OTL -0.286 0.087 0.552 0.461 0.065 -0.468 0.009 0.253 -0.179 OTW 0.095 -0.103 0.182 0.743 -0.523 0.016 0.060 0.159 0.091 ITL 0.133 -0.207 0.787 0.413 0.024 -0.249 -0.014 0.098 0.058 ITW 0.235 0.260 0.480 0.562 -0.102 0.396 0.256 0.009 -0.096 AL -0.547 -0.090 -0.295 -0.165 -0.102 -0.359 0.584 -0.035 -0.118										
FLBW 0.639 0.344 0.322 0.164 -0.195 0.234 -0.013 0.400 -0.128 OTL -0.286 0.087 0.552 0.461 0.065 -0.468 0.009 0.253 -0.179 OTW 0.095 -0.103 0.182 0.743 -0.523 0.016 0.060 0.159 0.091 ITL 0.133 -0.207 0.787 0.413 0.024 -0.249 -0.014 0.098 0.058 ITW 0.235 0.260 0.480 0.562 -0.102 0.396 0.256 0.009 -0.096 AL -0.547 -0.090 -0.295 -0.165 -0.102 -0.359 0.584 -0.035 -0.118										-0.047
OTL -0.286 0.087 0.552 0.461 0.065 - 0.468 0.009 0.253 -0.179 OTW 0.095 -0.103 0.182 0.743 -0.523 0.016 0.060 0.159 0.091 ITL 0.133 -0.207 0.787 0.413 0.024 -0.249 -0.014 0.098 0.058 ITW 0.235 0.260 0.480 0.562 -0.102 0.396 0.256 0.009 -0.096 AL -0.547 -0.090 -0.295 -0.165 -0.102 -0.359 0.584 -0.035 -0.118							0.234			-0.128
OTW 0.095 -0.103 0.182 0.743 -0.523 0.016 0.060 0.159 0.091 ITL 0.133 -0.207 0.787 0.413 0.024 -0.249 -0.014 0.098 0.058 ITW 0.235 0.260 0.480 0.562 -0.102 0.396 0.256 0.009 -0.096 AL -0.547 -0.090 -0.295 -0.165 -0.102 -0.359 0.584 -0.035 -0.118										
ITL 0.133 -0.207 0.787 0.413 0.024 -0.249 -0.014 0.098 0.058 ITW 0.235 0.260 0.480 0.562 -0.102 0.396 0.256 0.009 -0.096 AL -0.547 -0.090 -0.295 -0.165 -0.102 -0.359 0.584 -0.035 -0.118										
ITW 0.235 0.260 0.480 0.562 -0.102 0.396 0.256 0.009 -0.096 AL -0.547 -0.090 -0.295 -0.165 -0.102 -0.359 0.584 -0.035 -0.118										0.058
AL -0.547 -0.090 -0.295 -0.165 -0.102 -0.359 0.584 -0.035 -0.118										-0.096
										-0.118
Eigenvalue 10.736 8.492 6.611 5.402 4.217 2.909 2.430 1.885 1.264	Eigenvalue	10.736	8.492	6.611	5.402	4.217	2.909	2.430	1.885	1.264
										2.634
										91.555

 $^{^{}a}$ Values in bold indicate the most relevant characters (> 0.42) that contributes to the variation of the components.



variables and the first nine principal components. For each factor, a principal component loading of more than 0.42 was considered as being significant. Result from the PCA indicates that 91.5% of the observed variability was explained by the first nine components. The first four components explained about 65.08% of the total observed variability. PC1 represented mainly from STC, LT, NoL, LC, LS, ITS, IT> OT/OT< IT, STAMA/P, LML, WML, FLBL and FLBW accounted for 22.36% of the variance.PC2 represented STG/P, LG/P, PL/LF, INFG/P, IT> OT/OT< IT, STA, LML, LMW and PL accounted for 17.69% of the variance. PC3 and PC4 account for 13 and 11.2% of variance. The remaining components explained less variability. On the other hand, variables such as OTS and TUS in the present study seemed to be less important when applying this analysis. Correlation among the variables associated the first and second principal components are shown in Figure 2.

Cluster Analysis

Agglomerative Hierarchical analysis based on similarity and dissimilarity was assessed among 50 accessions. Dendogram obtained un-weighted pair-group method (similarity) produced four main (Figure 3). Cluster (A) represented by D.pubera characterized by the presences of pubescence in stem, leaf, inflorescences, floral bract and flowers. Cluster (B) with species of D.kamoonensis, D.melanophyma, D.pentaphylla, D.hispida which are characterized by the presences of compound leaf, number of leaflets, stem color are grouped together. Cluster (C) with species of *D.glabra* and *D.belophylla* which are characterized by stem surface, leaf type, stem color, petiole color. Cluster (D) characterized by the presence of similar leaf and stem parameters such as leaf color, leaf glabrous, number of leaflets, stem unarmed and glabrous which is represented by species D.hamiltonii. D.bulbifera D.lepcharum. Whereas dendogram obtain

Variables (axesPC1 and PC2: 40.06 %)

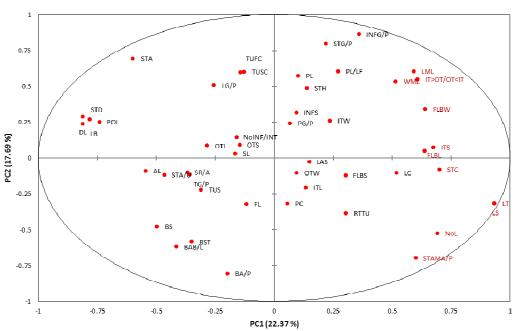


Figure 2. Correlation among variables associated with first and second principal components.



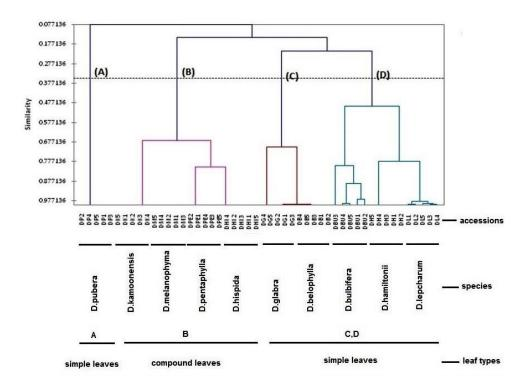


Figure 3. Dendrogram (Un-weighted pair group average method) based on similarity of 10 species of *Dioscorea* with 50 accessions.

from Ward's Method (dissimilarity) produces three main clusters (Figure 4). Cluster includes D.pentaphylla, (A) D.kamoonensis, D.melanophyma, D.hispida species which are characterized by the presence of compound leaf, number of leaflets, stem color. Cluster (B) includes species of *D.glabra* and *D.belophylla* which are characterized by rough stem surface, leaf type, stem color, petiole color. Cluster (C) with species of D.pubera, D.hamiltonii, D.bulbifera and D.lepcharum characterized by the presences of leaf type, absence of leaflets, presence of 6 stamens, and absence of staminode.

The similarity and dissimilarity pattern of clustering was analyzed in order to assess the species grouping together in clusters based on the similarities or dissimilarities of characters taken into consideration. In both of the dendograms, it was observed that clustering pattern was similar, except for *D.pubera* that was shown as an individual

grouping in un-weighted pair-group average method of clustering. Species with compound leaves were separated from species with simple leaves in different clusters in both of the dendrograms. The 50 accessions used in the present study were morphologically variable and, therefore, clustered in groups based on their close relationships.

DISCUSSION

The descriptors used for assessing the variability among the Meghalayan yam were efficient in discriminating the 50 accessions based on their close relationships or association. Generally, all 48 contributed towards phenotypic variability, which indicated high degree morphological polymorphism within the accessions of Dioscorea species studied. Substantial morphological variation within

and between the various accessions may be attributed to cross-pollination and sexual recombination followed by selection by isolated human communities in diverse environments (Martin, 1976). The phenotypic variation among the Meghalayan yam accessions has found characters or traits that can be used as markers for identifying and classifying the species. The traits that best discriminate between the 50 yam accessions were stem color, leaf type, number of leaflet in compound leaf, leaf color, leaf shape, inner petal shape, staminode absence or presence, length and width of mature leaf. Several researchers have reported on morphological traits used for discriminating within or between the species of Dioscorea and using those morphological markers for identifying and characterizing different yam Bourret species. (1973) studied morphological variation of *D.alata* existing in New Caledonia and attempted to classify more than 100 cultivars in 4 major groups based on 20 characters including size and vigor of the plant, size and shape of the leaves, stem and wing characteristics, presence and absence of bulbils, shape and color of tubers. Velayudhan et al. (1989) conducted a similar study on 140 local cultivars from India using 22 morphological agronomic characters descriptors identified 15 groups. Hasan et al. (2008) used morphological traits to assess 70 accessions of D.alata collected throughout Malaysia. Characters that contributed most towards morphological variability were shape, size, and flesh color of underground tubers, shape and color of aerial tuber, position, shape, size, and vein color of leaves and petiole color. Mwirigi et al. (2009) studied morphological variability between 43 Kenyan yam species using 17 morphological variables, out of which the characters that contributed towards morphological variability were twining direction, stem color, spine shape, leaf types and presence or absence of flowering for above-ground plant parts; and tuber flesh color, skin color, shape of the tuber, hardness of the tuber when cooked, and presence or absence of roots on the tuber

surface for the parts below ground. Bressan et al. (2011) studied the morphological variation and isozyme diversity in D.alata landraces from Vale do Ribeira, Brazil and concluded that results obtained from both of the markers revealed the importance in maintaining high diversity for *D.alata*. Out of the morphological traits. the traits contributed most to the species variability were related to shape, size and flesh color of underground tuber, shape and color of aerial tuber, position, shape, size and vein color of leaves, petiole color, shoot growth rate and number of days for shoots to germinate. Islam et al. (2011) conducted morphological characterization study on 60 yam germplasm accessions of Bangladesh, out of which 59 accessions were D.alata and 1 accession of D.bulbifera based on stem twining direction, presence of winged, ridges, or spines on stem, leaf shape, shape and size of aerial tubers. Anokye et al. (2014) used 107 morphological characters to assess 49 accessions of D. alata from Ghana. Characters that contributed towards differentiation of the accessions were tuber skin and flesh color, leaf margin color, leaf shape, petiole wing color, spine shape on stem and branching of stem above the ground. Morphological characters or traits such as leaf color, stem color and leaf shape were common variables reported by various researchers, and also in the present study. Hence, these variables could be introduced as useful morphological markers for identifying and characterizing vam species.

Morphological characterization provides an inexpensive means of quickly evaluating the species. So, it should be considered as the first step for evaluating species rather than going in depth with molecular or biochemical characterization. However, phenotypic is mostly influenced evaluation environment and may not distinguish between closely related accessions. Therefore, complementary studies, example using genetic characterization, are needed for accurately identifying classifying the species.



ACKNOWLEDGEMENTS

The authors are thankful to the head of Botany Department, NEHU, Shillong, for availing necessary facilities and also the Joint Director, BSI eastern circle, Shillong, for help and support during the course of the research work. The first author also gratefully acknowledges the financial support provided from UGC, New Delhi, under the Maulana Azad National Fellowship Scheme.

REFERENCE

- Anonymous. 1952. The Wealth of India. CSIR, New Delhi, 3: D-E.
- 2. Anokye, M., Tetteh, J. P. and Otoo, E. 2014. Morphological Characterization of Some Water Yam (*Dioscorea alata* L.) Germplasm in Ghana. *J. Agr. Sci. Tech.*, **4**: 518-532.
- Bressan, E. A., Thiago, B. N., Maria, I. Z., Ronaldo, J. R. and Ann, E. V. 2011. Morphological Variation and Isozyme Diversity in *Dioscorea alata* L. Landraces from Vale do Ribeira, Brazil. *Sci. Agric*. 68(4): 494-502.
- Bourret, D. 1973. Etude Ethnobotanique des Dioscorecees Alimentaires. Ignamees de Nouvelle Caledonie. Thesis Faculte des Sciences, Universite de Paris, Paris, Frence.
- Coursey, D. G. 1967. Yams: An Account of the Nature, Origins, Cultivation and Utilization of the Useful Members of the Dioscoreaceae: Tropical Agricultural Series. Longmans, Green and Co. Ltd., London, 230 PP.
- 6. FAO. 2013. *Statistical Yearbook*. World Food and Agriculture, Food and Agriculture Organization of the United Nations, Rome.
- Hasan, S. M. Z., Ngadin, A. A., Shah, R. M. and Mohamad, N. 2008. Morphological Variability of Greater Yam (*Dioscorea alata* L.) in Malaysia. *Plant Genet. Resour-C.*, 6: 52-61.
- 8. Iezzoni, A. F. and Pritts, M. P. 1991. Application of Principal Component Analysis to Horticultural Research. *Hort. Sci.*, **26(4)**: 334-338.
- 9. IPGRI. 1997. Descriptors for Yam (Dioscorea sp.). International Plant Genetic Resources Institute (IPGRI)/International Institute of Tropical Agriculture (IITA), Rome, Italy.

- Islam, M. D. T., Choudhury, R. U., Rozina, A., Sajia, R. and Mamtazul Haque, M. D. 2011. Characterization and Maintenance of Yam (*Dioscorea* spp.) Germplasm. Bangladesh J. Agril. Res., 36(4): 605-621.
- Lebot, V., Trilles, B., Noyer, J. and Modestro, J. 1998. Genetic Relationship between Dioscorea alata L. Cultivars. Genet. Resour. Crop Evol., 45: 499-509.
- Mahalakshmi, V., Ng.N., Obidiegwu, J., Ogunsola, D., Lawson, M. and Ortiz, R. 2007. Development of West African Yam *Dioscorea* spp. Core Collection. *Genet. Resour. Crop Evol.*, 54: 1817-1825.
- Martin, F. W. 1976. Tropical Yams and Potential. Series-3. Dioscorea alata. USDA Agriculture Handbook No. 495, US Department of Agriculture, Washington, DC.
- 14. Mwirigi, P. N., Kahangi, E. M., Nyende, A. B. and Mamati, E. G. 2009. Morphological Variability within the Kenyan Yam (*Dioscorea* spp.). *J. Appl. Biosci.*, **16**: 894-901.
- Norman, P. E., Tongoona, P. and Shanshan, P. E. 2011. Diversity of the Morphological Traits of Yam (*Dioscorea* spp.) Genotypes from Sierre Leone. *J. Appl. Biosci.*, 45: 3045-3058.
- Rakonjac, V., Fotiric, A.M., Nikolic, D., Milatovic, D. and Colic, S. 2010. Morphological Characterization of 'Oblacinska' Sour Cherry by Multivariate Analysis. Sci. Hort., 125: 679-684.
- Sastrapadja, S.1982. *Dioscorea alata*: Its Variation and Importance in Java, Indonesia. In: "Yams", (Eds.): Miege, J. and Lyonga, S. N. Ignames, Clarendon Press, Oxford, UK, PP 45-49
- 18. Sharma, B. D. and Hore, D. K. 1995. Genetic Resource of Yams in N. E. India with Special Reference to Garo Hills, Meghalaya. *India J. Hill Farm.* **8**:145-151
- Sheikh, N., Kumar, Y., Misra, A. K. and Pinokiyo, A. 2009. Status Documentation of *Dioscorea* L. (Dioscoreaceae) in Meghalaya: An Approach towards Food Security. Pleione 3(1): 74-82.
- Velayudhan, K. C., Muralidharan, V. K., Amalraj, V. A., Thomas, T. A. and Soudhamini, P. 1989. Studies on the Morphotypic Variability, Distribution and Genetic Divergence in an Indigenous Collection of Greater Yam (*Dioscorea alata* L.). J. Root Crop., 15: 79-89.

ویژگی های مورفولوژیکی سیب زمینی شیرین (Dioscorea spp) منطقه در شمال شرقی هندوستان Meghalaya

ن. شيخ، . ي. كومار

چکیده

گیاهان گونه Dioscorea (سیب زمینی شیرین) به عنوان غذای اصلی میلیون ها انسان در مناطق استوایی و نیمه استوایی جهان قلمداد می شود.عملکرد این گونه گیاهی مقدار زیادی کربوهیدرات در ذخیره دارد و بنا بر این بعد از غلات غذای مهمی محسوب می شود. با اینکه تنوع زیادی در این گیاه وجود دارد، از نظر اقتصادی، تعداد محدودی گونه این گیاه برای کاشت در کشاورزی شناسایی شده اند. گونه Dioscorea تنوع مورفولوژیکی زیادی در طبیعت نشان میدهد. با این همه، پژوهش های بسیار محدودی روی آن انجام شده است. از این رو، در پژوهش حاضر تلاش شد تا تغییرات ژنتیکی و روابط میان ۵۰ نمونه (ثبت شده) گونه Dioscorea که به طور طبیعی در منطقه Meghalaya یافت روابط میان ۵۰ نمونه (ثبت شده) گونه های اصلی (PCA) برای ۹ جزء اصلی ۱۹۱۸٪ تغییرات را نشان می دهد. ویژگی ها مورفولوژیکی یا صفات ارزشمند برای تشخیص و را نشان می دهد. ویژگی ها مورفولوژیکی یا صفات ارزشمند برای تشخیص و تمایز (discriminating values) عبارت بود از رنگ ساقه، نوع برگ، تعداد برگچه ها در برگ مرکب، شکل برگ، شکل گلبرگ داخلی، حضور یا فقدان شبه پرچم (staminode)، و طول وعرض برگ کامل. بالاخره اینکه، تجزیه خوشه ای سلسله مراتبی صعودی (staminode)، و طول وعرض برگ کامل. بالاخره اینکه، تجزیه خوشه ای سلسله مراتبی صعودی (Hierarchical Cluster Analysis در برگ