Effect of supplements: Probiotics and probiotic plus honey on blood cell counts and serum IgA in patients receiving pelvic radiotherapy

Hajar-Alsadat Mansouri-Tehrani, Mohammad Rabbani-Khorasgani¹, Sayyed Mohsen Hosseini², Fariborz Mokarian³, Hoda Mahdavi⁴, Mahnaz Roayaei⁴

Departments of Biotechnology and ¹Biology, University of Isfahan, Departments of ²Biostatistics and Epidemiology, ³Hematology and Oncology and ⁴Radiation Oncology, Isfahan University of Medical Sciences, Isfahan, Iran

Background: Radiotherapy is frequently used in treatment approaches of pelvic malignancies. Nevertheless, it has some known systemic effects on blood cells and the immune system that possibly results in their susceptibility to infection. Probiotics are live microbial food ingredients that provide a health advantage to the consumer. Honey has prebiotic properties. The aim of this clinical trial was to investigate probable effects of probiotic or probiotics plus honey on blood cell counts and serum IgA levels in patients receiving pelvic radiotherapy. **Materials and Methods:** Sixty-seven adult patients with pelvic cancer were enrolled. Patients were randomized to receive either: (1) Probiotic capsules (including: *Lactobacillus casei, Lactobacillus acidophilus, Lactobacillus rhamnosus, Lactobacillus bulgaricus, Bifidobacterium breve, Bifidobacterium longum*, and *Streptococcus thermophiles*) (n = 22), (2) probiotic capsules plus honey (n = 21) or (3) placebo capsules (n = 24) all for 6 weeks. Blood and serum samples were collected for one week before radiotherapy and 24-72 h after the end of radiotherapy. **Results:** White blood cells (WBC), red blood cells (RBC), platelet counts, and serum IgA level were not significantly changed in patients taking probiotic (alone or plus honey) during pelvic radiotherapy. The mean decrease in RBC count was 0.52, 0.18, and 0.23 × 10⁶ cells/µL, WBC count was 2.3, 1.21, and 1.34 × 10³ cells/µL and platelet count was, 57.6, 53.3, and 66.35 × 10³ cells/µL for the probiotic, probiotic plus honey, and placebo groups, respectively. **Conclusion:** The observed nonsignificant effect of probiotics may be in favor of local effects of this product in the gut rather than systemic effects, however, as a trend toward a benefit was indicated, further studies are necessary in order to extract effects of probiotics or probiotic plus honey on hematologic and immunologic parameters in patients receiving pelvic radiotherapy.

Key words: Blood cell counts, probiotic, prebiotic, honey, radiotherapy, pelvic cancer, serum IgA

How to cite this article: Mansouri-Tehrani HA, Rabbani-Khorasgani M, Hosseini SM, Mokarian F, Mahdavi H, Roayaei M. Effect of supplements: Probiotics and probiotic plus honey on blood cell counts and serum IgA in patients receiving pelvic radiotherapy. J Res Med Sci 2015;20:679-83.

INTRODUCTION

Radiotherapy is a treatment for many types of pelvis malignancies, which uses high-energy beams of radiation to kill the cancer cells. It may be done alone or in combination with other treatments such as surgery or chemotherapy. The lethal effect of radiation is not restricted to the cancer cells. A minority of normal human cells such as the undifferentiated progenitors of the hematopoietic system and mucosa cells are sensitive to radiation. Mature lymphocytes are among the most radiosensitive human cells.^[1]

Access this article online		
电防滞成电	Website: www.jmsjournal.net	
	DOI: 10.4103/1735-1995.166224	

Radiotherapy has systemic effects on immunity using different mechanisms. Experiences from humoral immunity effects of radiation on patients with Hodgkin's lymphoma have shown a reduction of immunoglobulin values of IgM, IgA, and IgG with radiotherapy. A study showed values remained mostly within the lower normal range and a mean period of 2, 8, and 12 months were needed until IgM, IgA, and IgG recover, respectively.^[2] Moreover, radiation of the gastrointestinal tract may compromise the physical barrier of the mucosa. In certain circumstances, disruption of antimicrobial secretions of the gut resulted in an invasion by local flora and lead to bacteremia and candidemia.[3,4] Studies

This is an open access article distributed under the terms of the Creative Commons Attribution-NonCommercial-ShareAlike 3.0 License, which allows others to remix, tweak, and build upon the work non-commercially, as long as the author is credited and the new creations are licensed under the identical terms.

For reprints contact: reprints@medknow.com

Address for correspondence: Dr. Mahnaz Roayaei, Department of Radiation Oncology, Isfahan University of Medical Sciences, Isfahan, Iran. E-mail: Roayaei@med.mui.ac.ir

Received: 14-05-2014; Revised: 24-02-2015; Accepted: 06-08-2015

DRIGINAL ARTICLE

suggest a healthy diet such as ingestion of probiotics can be 2 advantageous. These are live microorganisms that include 3 bacteria (e.g., Lactobacillus and Bifidobacterium species) or yeasts (e.g., Saccharomyces boulardii). Probiotics usage can restore the healthy flora of the gut, improve intestinal 6 function,^[5] and reduce the incidence of diarrhea during pelvic radiotherapy.^[6-9] The immune properties of probiotics 8 have been related to signaling the immune system through 9 innate cell surface pattern recognition receptors or directly by 10 lymphoid cell activation. In some cases, this action has shown 11 to modulate local and systemic immune responses.^[10,11] 12 Positive effects of probiotics on IgA secretion of respiratory^[12] 13 and gastrointestinal^[13,14] tract have been reported. Noticeably, 14 no significant side effects have been reported for intake of 15 recommended doses of probiotics except for mild abdominal 16 pain or bloating that are usually self-limited.^[15] 17 18

1

4

5

7

19

20

21

22

23

24

25

26

27

28

29

30

31

32

33

34

35

36

37

38

39

40

41

42

43

44

45

46

47

48

49

50

51

"Prebiotics" are food ingredients that stimulate the growth and/or activity of probiotics in ways claimed to be beneficial to health.^[16] Honey has been valued in Scriptures and mentioned in ancient medical literature such as in The Canon of Medicine by Avicenna (980-1037 AC). It has acknowledged anti-inflammatory, antioxidant, antitumor,^[17-19] and effective "prebiotic" properties.^[20-22] Therefore, it may be used as a new remedy that is almost free from side effects.

As described above the benefits of probiotics on gut mucosa is well-known. However, whether patients receiving pelvic radiotherapy benefit from the probiotics and prebiotics by systemic humoral alterations have not been investigated in pelvic radiotherapy. The present study was conducted to assess the possible positive effects of probiotics alone or using concurrently with honey on blood cell counts and serum IgA level in patients undergoing pelvic radiotherapy.

MATERIALS AND METHODS

This randomized clinical trial was performed on 67 patients diagnosed with pelvic cancers (colorectal, prostate, endometrial, bladder, ovary, cervical, and bone) that were referred to Radiation Oncology Clinic at Sayyed-Al-Shohada Hospital, Isfahan, Iran, from October 2012 to May 2013. The treatment protocol was explained to patients, and they were given informed consent to participate. The exclusion criteria were dissatisfaction with the continuation of treatment, immunosuppression treatment and not referring for receiving treatment regime.

The sample size was calculated 21 persons in each group 52 using following equation with 80% power, 95% confidence 53 interval, and d = 0.6 (P_1 = 0.32, P_2 = 0.09 according results of 54 Chitapanarux et al. study).^[6] 55

$$n = (Z_{1-\alpha/2} + Z_{1-\beta})^2 (P_1 (1-P_1) + P_2 (1-P_2))/d^2$$

Randomization was used to allocate patients to three groups: (1) Taking probiotics (n = 22); (2) taking a probiotic combination with honey (n = 21); and (3) taking placebo (*n* = 24), [Figure 1].

All patients were irradiated with conventional twodimensional box fields (62.5%) and parallel opposed fields (37.5%) to a total dose ranged from 4000 to 6200 centiGrays (mean = 4799.6, standard deviation [SD] = 522.5) (2 Gy/ day) with 18 MV (84.5%) and 9 MV photon beams (10.3%) and Co60 (5.2%). The upper edge of the AP field varied from the third lumbar vertebra to the first sacral bone and extended to the lower edge of the pubic bones and laterally, covering a 1.5-2 cm of pelvic inlet rim but this also varied according to the abdominopelvic disease. Thirtyfive percent of patients were irradiated with local parallel opposed boost fields (35.7%). Boost dose ranged from 260 to 2000 centiGrays (mean = 1210.0, SD = 662.3). Anteroposterior field dimensions ranged from 64 cm to 270 cm (mean = 201.9, SD = 45.3), and the dimensions of the lateral ranged from 84 cm to 256 cm (mean = 139.1, SD = 49.4) and boost fields were from 64 cm to 144 cm (mean = 105.9, SD = 21.3). Patients received pelvic radiotherapy for 5 weeks.

The probiotic capsules "LactoCare" (Zist Takhmir Company, Tehran, Iran) including: Lactobacillus casei 1.5 × 109 CFU, Lactobacillus acidophilus 1.5 × 10¹⁰ CFU, Lactobacillus rhamnosus 3.5×10^9 CFU, Lactobacillus bulgaricus 2.5×10^8 CFU, Bifidobacterium breve 1×10^{10} CFU, Bifidobacterium longum $5 \times$ 10^8 CFU, and Streptococcus thermophilus 1.5×10^8 CFU per 500 mg have been used. The natural coriander honey used in this study was obtained from the region of the Zagros Mountains (Khansar) of Iran (Keshtzare Sabz Company, Khansar, Iran) and its quality (in terms of reducing sugars, total sugars,

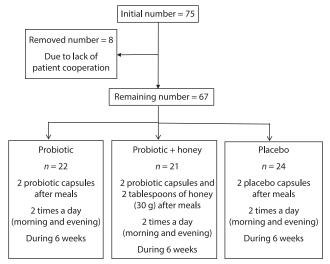


Figure 1: Illustrates the prescription regimens

52

53

54

sucrose, glucose, fructose, fructose than glucose, and amylase) was confirmed by the Food and Drug Administration Isfahan University of Medical Sciences, and was in accordance with the National Standard No.92 (Iranian National Standards Organization). Placebo capsules are manufactured by the Zist Takhmir Company, Tehran, Iran (Capsules contain 500 mg of corn starch). The placebo capsules were the same size, shape, and color as the probiotic capsules.

A complete blood count test including: Red blood cell (RBC), white blood cell (WBC) and the platelet count was performed one week prior to beginning of radiotherapy and 24-72 h after last week of radiotherapy by cell counter machine model H1 on blood sample of patients. The IgA level of the patient's sera sample was measured by autoanalyzer machine Hitachi model 902 and quantitative determination of human immunoglobulin A kit (Bionik company, Tehran, Iran).

Data were analyzed using: Chi-square, Fisher's exact, and one-way ANOVA test. Postanalysis was done by least significant difference method in order to do a pairwise comparison (treatment group vs. placebo group). The P < 0.05 were considered as statistically significance. Statistical analyses were performed using SPSS v.16 (SPSS Inc., Chicago, IL, USA).

Mean and standard deviations of the quantitative values and the mean and percentage of qualitative variables were reported.

The study was approved ethically by the Ethical Committee of the Isfahan University of Medical Science and was registered in the Iranian Registry of Clinical Trials (IRCT2015030421338N1).

RESULTS

The patient was aged between 20 and 85 years, mean (SD) age = 62)14.8(years, 39 patients (58.2%) were male, and 28 of them (41.8%) were female. There were no significant differences in age and sex between patients in the three groups. Patient characteristics are presented in Table 1.

The blood analysis performed before and after the radiotherapy showed that the parameters of clinical relevance including red and WBCs and platelet count were within their respective ranges of normality. As seen in Table 2, the mean of cell blood counts at after radiotherapy reduced in all groups. These changes were not statistically significant. The patients who take probiotic plus honey have the least reduction in red and WBCs and platelet count compared to other groups.

The mean of serum IgA level decreased after radiotherapy: From 216.1 (SD: 87.7) to 193.5 (89.6) mg/dL in the probiotics group, from 236.3 (58.6) to 206.3 (64.3) mg/dL in the probiotics plus honey group, and from 264.3 (96.3) to 205.6 (79.2) mg/dL in the placebo group.

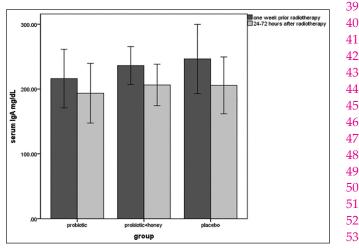
These reductions were not statistically significant when compared with placebo group (*P* values were 0.15 and 0.29 for the probiotic and probiotic plus honey group, respectively). The patients who take probiotic have the least reduction of serum IgA level compared to other groups [Figure 2].

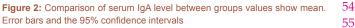
DISCUSSION

Since, it has been proposed that probiotics modulate the intestinal immune response through the stimulation and modulation of certain cytokines and IgA secretion,^[14] the aim of the present study was to evaluate and compare the systemic effects of probiotics on blood cells and serum IgA. This study did not show a statistical significance effect of

Table 1: Patient characteristics									
Character	Study arms								
	Probiotic (<i>n</i> = 22)	Probiotic - honey $(n = 21)$	Placebo (<i>n</i> = 24)						
Age (mean ± SD)	63.73±15.09	57.86±17.48	64.17±11.69	0.44ª					
Gender									
Male	14 (20.9)	8 (11.9)	17 (25.4)	0.15 ^b					
Female	8 (11.9)	13 (19.4)	7 (10.4)						
Cancer type									
Colorectal	6 (9.0)	9 (13.4)	9 (13.4)	0.42°					
Prostate	6 (9.0)	3 (4.5)	6 (9.0)						
Endometrial	3 (4.5)	5 (7.5)	2 (3.0)						
Bladder	4 (6.0)	0	4 (6.0)						
Ovary	2 (3.0)	1 (1.5)	1 (1.5)						
Cervical	1 (1.5)	1 (1.5)	2 (3.0)						
Bone sarcoma	0	2 (3.0)	0						
ChRt (yes)	8 (11.9)	9 (13.4)	9 (13.4)	0.9 ^b					

Data in parentheses are a percentage of total patients. ^aOne-way ANOVA test; ^bChi-square test and ^cFisher's exact test. ChRt = Chemoradiation therapy; SD = Standard deviation





www.SID.ir | July 2015 |

Blood cell	Placebo ($n = 24$)	Probiotic (<i>n</i> = 22)	P *	Probiotic + honey (n = 21)	P *
RBC (10°/µL)					
Before	4.56 (0.69)	5.05 (0.79)	0.22	4.69 (0.54)	0.82
After	4.33 (0.74)	4.53 (1.03)		4.51 (0.54)	
Difference	-0.23 (0.41)	-0.52 (1.08)		-0.18 (0.39)	
WBC (10³/µL)					
Before	7.52 (2.43)	7.33 (2.25)	0.24	6.90 (3.14)	0.86
After	6.17 (2.18)	5.03 (2.09)		5.68 (2.94)	
Difference	-1.34 (1.84)	-2.3 (2.47)		-1.21 (2.57)	
PLT (10³/μL)					
Before	318.6 (112.4)	320.8 (96.7)	0.79	303.2 (73.1)	0.68
After	252.2 (76.1)	263.8 (123.8)		249.8 (61.6)	
Difference	-66.3 (81.2)	-57.6 (136.3)		-53.3 (63.9)	

Data are presented by mean (SD). Before = 1-week prior to beginning radiotherapy; After = 24-72 h after last week of radiotherapy. The difference = mean value of "after" subtracted from "before". **P* = Level of significance for postanalysis (the control group compared with the treatments groups). RBC=Red blood cell; WBC = White blood cell; PLT = Platelet; SD = Standard deviation

probiotic intake during treatment time on WBC counts and 18 serum IgA levels. This was compatible with some other 19 studies that failed to show a significant immunologic boost 20 21 translated to a possible protective effect of these agents. A 22 double-blind study was performed on 45 elderly patients 23 fed by enteral tube who were divided into a probiotic group 24 and placebo group and a tendency toward an increase of 25 serum IgA was seen by probiotic intake (P = 0.085 at week 4 26 and P = 0.070 at week 16).^[23] Another clinical trial on children 27 with allergic rhinitis also showed no significant statistical 28 differences of immunological or blood cell variables from 29 the baseline and 12 weeks later when using Lactobacillus 30 salivarius.^[24] Similarly in a randomized, double-blind 31 placebo-controlled study on pre-school children that the 32 total serum IgA and total salivary IgA were measured. The 33 total serum IgA was not significantly increase in the probiotic 34 group, but the salivary IgA level significantly increased in 35 this group.^[25] Conversely, a double-blind, randomized 36 controlled trial that was conducted in an intensive care 37 38 unit on 28 critically ill patients showed that the patients 39 who received probiotics had a statistically significant larger 40 increase in systemic IgA and IgG concentrations compared 41 with the patients who received placebo (P < 0.05).^[26] 42

Since, the present study is among the first clinical studies that investigated the effect of probiotics and probiotic plus honey on cells blood and serum IgA in the patients undergoing pelvic radiotherapy, data for making a practical assumption is scarce.

The fact that commensal bacteria and probiotics interact with host immunity is well-established but the molecular pathways of this "bacteria-host crosstalk" are not precisely known.^[27] Thus, whether an interaction between acute radiation damage of mucosal lineage and the cross-talk exists or not cannot be concluded evidently. Considering the high incidence of cancer in the pelvic area and radiation therapy done for a significant number of these patients, reducing complications and improvement of the quality of life is of importance. Patients treated with usual volumes of conventional two-dimensional pelvic fields are not supposed to induce opportunistic susceptibility pancytopenia and routine check of complete blood cell is not always necessary.^[28] In addition, based on the research findings, the usage of probiotics in patients receiving pelvic radiotherapy is safe and has well-established benefits such as control and prevention of radiation-induced diarrhea.^[6-9]

Main limitations of this study were the small sample size that made subgroup analysis inconclusive especially in patients receiving chemotherapy and patients with different types of cancers. Also, the limitations about study duration and difficulties about patients' cooperation could be regarded.

Finally, the nonsignificant results of the study may contribute to localized effects of probiotics and the lack of clinically evident systemic effects of these products on blood cells and serum IgA. Other immunological factors, as well as WBCs differentiation on a quantitative time plot, is suggested to be analyzed in future well-designed studies that may enlighten the radiobiological and immunological aspects of this entity and drive to practical implications.

Acknowledgments

The authors thank Dr. Sayyed Hamid Zarkesh Esfahani, Zist Takhmir Company officials for providing probiotics and placebo, Keshtzare Sabz Company management for providing honey, Sayyed-Al-shohada Hospital Laboratory Collaboration, especially Dr. Javanmardi, Ms. Shercat and Mr. Ansari, Alzahra Hospital Laboratory Collaboration, especially Dr. Moayednia and Mr. kazemzade and Mr. Feyzi Laboratory Manager of Food and Drug Administration Isfahan University of Medical Sciences. This research was supported by a grant from the University of Isfahan and Cancer Prevention Research Center at Isfahan University of Medical Science (Project No: 291196). 38

39

40

41

42

43

44

45

46

47

48

49

50

51

52

53

54

55

1

2

3

4

5

6

7 8

9

10

11

12

13

14

15

16

17

43

44

45

46

47

48

49

50

51

52

53

54

Financial support and sponsorship

This research was supported by a grant from University of Isfahan and Cancer Prevention Research Center at Isfahan University of Medical Sciences (Project No: 291196).

Conflicts of interest

1

2

3

4

5

6

7

8

9

10

11

12

13

14

15

16

17

18

19

20

21

22

23

24

25

26

27

28

29

30

31

32

33

34

35

36

37

38

39

40

41

42

43

44

45

46

47

48

55

There are no conflicts of interest.

AUTHOR'S CONTRIBUTION

HMT; contributed in the conception and design of the work, conducting the study, drafting and revising the draft, approval of the final version of the manuscript, and agreed for all aspects of the work. MRKh; contributed in the design of the work, revising the draft, approval of the final version of the manuscript, and agreed for all aspects of the work. SMH; contributed in the analysis and interpretation of data, revising the draft, approval of the final version of the manuscript. FM; contributed in the conception and design of the work, approval of the final version of the manuscript, and agreed for all aspects of the work. HM; contributed in the drafting and revising the draft, approval of the final version of the manuscript, and agreed for all aspects of the work. MR; contributed in the conception and design of the work, conducting the study, revising the draft, approval of the final version of the manuscript, and agreed for all aspects of the work.

REFERENCES

- Hall EJ, Giaccia AJ. Radiobiology for the Radiologist. 7th ed. Philadelphia: Wolters Kluwer/Lippincott Williams and Wilkins; 2012.
- Krüsmann W, Slanina J, Boser F, Löhr GW. Changes in concentrations of IgM, IgA and IgM immune globulins after megavolt therapy with the large-field technic in patients with Hodgkin's disease. Strahlenther Onkol 1988;164:323-9.
- 3. Bodey GP. Infection in cancer patients. A continuing association. Am J Med 1986;81:11-26.
- DeVita VT, Lawrence JM. Infection in cancer patient. DeVita, Hellman, and Rosenberg's Cancer: Principles and Practice of Oncology. 9th ed., Ch. 156. Philadelphia: Wolters Kluwer Health/ Lippincott Williams & Wilkins; 2011.
- 5. Gupta V, Garg R. Probiotics. Indian J Med Microbiol 2009;27:202-9.
- Chitapanarux I, Chitapanarux T, Traisathit P, Kudumpee S, Tharavichitkul E, Lorvidhaya V. Randomized controlled trial of live *Lactobacillus acidophilus* plus *bifidobacterium bifidum* in prophylaxis of diarrhea during radiotherapy in cervical cancer patients. Radiat Oncol 2010;5:31.
- 7. Delia P, Sansotta G, Donato V, Frosina P, Messina G, De Renzis C, *et al.* Use of probiotics for prevention of radiation-induced
 diarrhea. World J Gastroenterol 2007;13:912-5.
- 8. Fuccio L, Guido A, Eusebi LH, Laterza L, Grilli D, Cennamo V, *et al.* Effects of probiotics for the prevention and treatment of radiation-induced diarrhea. J Clin Gastroenterol 2009;43:506-13.
 9. Giralt J, Regadera JP, Verges R, Romero J, de la Fuente I, Biete A,
 - Giralt J, Regadera JP, Verges R, Romero J, de la Fuente I, Biete A, et al. Effects of probiotic Lactobacillus casei DN-114 001 in prevention

of radiation-induced diarrhea: Results from multicenter, randomized, placebo-controlled nutritional trial. Int J Radiat Oncol Biol Phys 2008;71:1213-9.

- 10. Cross ML. Microbes versus microbes: Immune signals generated by probiotic lactobacilli and their role in protection against microbial pathogens. FEMS Immunol Med Microbiol 2002;34:245-53.
- Dugas B, Mercenier A, Lenoir-Wijnkoop I, Arnaud C, Dugas N, Postaire E. Immunity and probiotics. Immunol Today 1999;20: 387-90.
- de Vrese M, Rautenberg P, Laue C, Koopmans M, Herremans T, Schrezenmeir J. Probiotic bacteria stimulate virus-specific neutralizing antibodies following a booster polio vaccination. Eur J Nutr 2005;44:406-13.
- Górska S, Jarzab A, Gamian A. Probiotic bacteria in the human gastrointestinal tract as a factor stimulating the immune system. Postepy Hig Med Dosw (Online) 2009;63:653-67.
- 14. Ohashi Y, Ushida K. Health-beneficial effects of probiotics: Its mode of action. Anim Sci J 2009;80:361-71.
- 15. Marteau P, Seksik P. Tolerance of probiotics and prebiotics. J Clin Gastroenterol 2004;38 6 Suppl:S67-9.
- Nagpal R, Kaur A. Synbiotic effect of various prebiotics on *in vitro* activities of probiotic lactobacilli. Ecol Food Nutr 2011;50:63-8.
- Al-Waili N, Salom K, Al-Ghamdi AA. Honey for wound healing, ulcers, and burns; data supporting its use in clinical practice. ScientificWorldJournal 2011;11:766-87.
- Parmar JD, Hunjan PS, Brown AN, Telfer MR. Honey dressing use for the management of split thickness skin graft donor sites: A technical note. Br J Oral Maxillofac Surg 2013;51:e40-1.
- Yaghoobi N, Al-Waili N, Ghayour-Mobarhan M, Parizadeh SM, Abasalti Z, Yaghoobi Z, *et al.* Natural honey and cardiovascular risk factors; Effects on blood glucose, cholesterol, triacylglycerole, CRP, and body weight compared with sucrose. ScientificWorldJournal 2008;8:463-9.
- 20. Al-Waili NS, Salom K, Butler G, Al Ghamdi AA. Honey and microbial infections: A review supporting the use of honey for microbial control. J Med Food 2011;14:1079-96.
 29
 30
 31
- Bogdanov S. Nutritional and functional properties of honey. Vopr Pitan 2010;79:4-13.
 33
- 22. Chow J. Probiotics and prebiotics: A brief overview. J Ren Nutr 2002;12:76-86.
- 24. Lin TY, Chen CJ, Chen LK, Wen SH, Jan RH. Effect of probiotics on allergic rhinitis in Df, Dp or dust-sensitive children: A randomized double blind controlled trial. Indian Pediatr 2013;50:209-13.
- 25. Surono IS, Koestomo FP, Novitasari N, Zakaria FR. Novel probiotic *Enterococcus faecium* IS-27526 supplementation increased total salivary sIgA level and bodyweight of pre-school children: A pilot study. Anaerobe 2011;17:496-500.
 45
- Alberda C, Gramlich L, Meddings J, Field C, McCargar L, Kutsogiannis D, *et al*. Effects of probiotic therapy in critically ill patients: A randomized, double-blind, placebo-controlled trial. Am J Clin Nutr 2007;85:816-23.
- 27. Martín R, Miquel S, Ulmer J, Kechaou N, Langella P, Bermúdez-Humarán LG. Role of commensal and probiotic bacteria in human health: A focus on inflammatory bowel disease. Microb Cell Fact 2013;12:71.
- Emami J, Mohammadzadeh M, Arbabi F. Radiation effect on the number of circulating blood cells in patients receiving pelvic radiotherapy. Zahedan Journal of Research in Medical Sciences (Tabib-E-Shargh) 2005;7:57-62.

.

34

40

41

46

47

48

1

2

3

4

5

6

7

8

9

10

11

12

13

14

15

16

17

20

21

22

23